

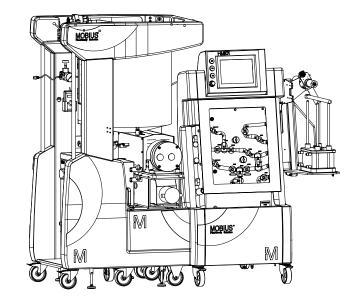
# Mobius® FlexReady Solution with Smart Flexware® Assemblies for TFF

#### **Features**

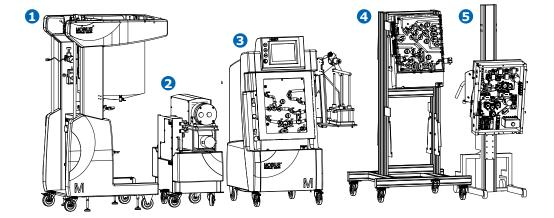
- Flexible design options
- Unique feed tank design and performance
- Smart Flexware® full single-use flow paths
- Excellent product recovery and purification
- Implement with ease and lower risks
- Full process automation with flexible recipes using the Common Control Platform® (CCP®)

#### **Benefits**

- Ability to produce higher final concentrations
- Consistently deliver safety and quality with less cleaning validation and lower risk of cross contamination
- Ability to meet unique requirements
- Agile system able to perform at multiple scales for both TFF and Chromatography
- Simplified training requirements



TF2S: 18L/min - 0.5 to 5.0 m<sup>2</sup> Pellicon® cassettes or similar TF3S: 40L/min - 2.0 to 10.0 m<sup>2</sup> Pellicon® cassettes or similar



- 1. Tank cart
- 2. Pump and manifold cart
- 3. Smart cart with exchangeable clamshell
- 4. Clamshell storage rack
- 5. Chamshell lift



## **General Specifications**

Carts connected H x L x W in. (mm)

### **System Dimensions**

	TF3S	2022 x 2160 x 1014 +/- 20 mm	_
Net Weight			
Tank cart 50 L		280 kg	
Tank cart 100 L		310 kg	
Tank cart 200 L		330 kg	
Smart cart with clamshell		430 kg	
Pump cart with 2 pumps and manifold	TF2S TF3S	200 kg 260 kg	

2022 x 2160 x 974 +/- 20 mm

TF2S

### **Environmental Operating Conditions**

Product temperature range	2 to 45 °C
System operation temperature	2 to 30 °C (20 to 30 °C for TF3S)
Operating humidity	10%-90% (non-condensing)
Operating pressure	4 bar max: feed / retentate assemblies 2 bar max: transfer / filtrate assemblies Atmospheric pressure: feed bag

## **Fluidic Sections**

#### **Feed Section**

Feed container volume	TF2S	50 L/100 L/200 L in LLDPE or stainless steel container with jacket
	TF3S	200 L in LLDPE or stainless steel container with jacket
Tank jacket volume		50 L tank 3.3 L
		100 L tank 6.0 L
		200 L tank 7.8 L
Pump model	TF2S	Quattroflow 1200 SU
	TF3S	Quattroflow 4400 SU with 3° shaft
Flow at 4 bar max	TF2S	2 to 20 L/min
	TF3S	4 to 40 L/min
Minimal working volume (w/o cassettes feed volume)	TF2S	0,7 L -1,8 L from 2 to 18 L/min*
	TF3S	2,2 L -4,0 L from 4 to 40 L/min*
Maximum viscosity		35cP
Pressure sensor	Non-intrusive	0-4 bar +/-0.2 bar; Security switch set at 4.4 bar
Tank weight		0.3% FS
Control on feed pump		Fixed position (speed in %) or flow control or pressure drop control
Precision of calculated feed flow		+/-10% with feed pressure at least 1 bar
Temperature sensor feed container		2-45 °C +/-2 °C

<sup>\*</sup>May vary slightly depending on the configuration system and other parameters.

#### **Transfer Section**

Pump model		Quattroflow™ 1200 SU
Flow at 2 bar	TF2S	5m <sup>2</sup> : 2 to 9 L/min
	TF3S	10m <sup>2</sup> : 2 to 20 L/min
Transfer pump control		Fixed position (speed in %) or level control
Pressure sensor		0-4 bar +/-0.2 bar; Security switch set at 2.3 bar

#### **Retentate Section**

Pressure sensor	Non-intrusive	0-4 bar +/-0.2bar
Sampling		Optional zero dead leg device – NovaSeptum® sampling solution compatible
Volume factor concentration	VCF	Precision better than 2%
Retentate PCV control		Fixed position (% of closure) or TMP control or retentate pressure control

#### **Filtrate Section**

Pressure sensor	Non-intrusive	0-4 bar +/-0.2bar
Conductivity and UV	In-line Single- use Cell (Optek) and Multi-use	Conductivity: 0 to 100 µS/cm +2% FS UV: 0 to 2 AU +2% FS OPL: 10 mm Wavelength: 280 nm / 300 nm
Weight with Mobius® weight scale	TF2S	0 to 600 Kg + 0.3 % FS
Weight with user supplied weight scale	TF2S TF3S	0 to 1000 Kg (accuracy linked to component connected) 0 to 1500 Kg (accuracy linked to component connected)
Flowmeter	Non intrusive (ultrasonic by Emtec)	From 2LPM: +/-5% MV Below 2LMP: +/-0,12 LPM
Sampling		Optional zero dead leg device NovaSeptum® sampling solution compatible
Filtre PCV control		Fixed position (% of opening) or TMP

#### **Important Note:**

The single-use cell (SUC) is factory calibrated by Optek and for best performance the end-user should enter in the C8000 transmitter, the K factor delivered with each new sensor assembly.

As calibration is dependent on each SUC installed, the calibration loop should be verified by the end-user prior and/or after each batch (as per customer internal standard operating procedures.)

In consequence, during internal release test, only the proper wiring of the loops is tested using:

- Calibrated UV filters
- A conductivity tester supplied by Optek to simulate a conductivity value

#### **Documentation**

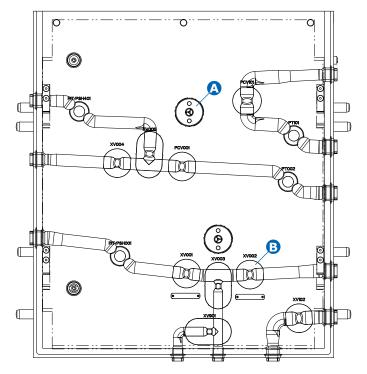
User guide on CD

Access to template recipes upon request

- 1. FDA Guidance for Industry Process Validation: General Principles and Practices January 2011
- 2. Annex 15 to the EU Guide to Good Manufacturing Practice Qualification and Validation July 2001
- 3. Mobius® FlexReady solution with Smart Flexware Assemblies for tangential Flow Filtration Performance Guide AN4465EN00

## **Smart Flowpath**

The smart flowpath is a unique and patented fluid management device featuring fewer connections than other designs. Fewer connections provide improved process effectiveness through reduced working volume and protein shearing, reduced leak risks, and maximum product recovery.



#### Feed

XV001, XV002: Normally Closed Valves PIT/PSH001: High Pressure Switch Sensor

#### Retentate

PCV001: Normally Opened Control Valve XV004: Normally Opened Valve PT002: Retentate Pressure Sensor

#### **Filtrate**

PCV101: Normally Closed Control Valve PT101: Filtrate Pressure Sensor

#### Transfer

XV005: Normally Closed Valve

PIT/PSH401: High Pressure Switch Sensor

#### Drain/recovery

XV901, XV003: Normally Closed Valves

#### Filtrate drain

XV102: Normally Closed Valve

A: Internal door locks and sensors

**B: Silicone Valve Pads** 

### **Endurance**

Active process time	12 h at 50 cycles per valve
Valve pads longevity	2500 cycles / 6 months

#### **Wetted Materials**

Tubing	Silicone
Smart Flexware® Assembly	Pureflex™ film and PE fittings
Feed Bag Assembly	Pureflex™ film
Pump Head	EPDM, Santoprene® and Polypropylene
Liners	Polysulfone
Connectors	Polypropylene and Polysulfone
Multi-use UV & Conductivity Sensors	Quartz, EPDM and stainless steel 316 L
Single Use UV & Conductivity Sensors	Polysulfone Quartz, EPDM and stainless steel 316 L (pins only)
Retentate Low Dead Volume TC Sampler	DMDA-1250 NT 7, sampler: HDPE O-ring: silicone
TFF Mixer Vortex Breaker & Diverter Plate	HDPE

## **Regulatory and Quality Compliance**

USP <87> Biological reactivity <i>in vitro</i> , USP <88> Biological Reactivity <i>in vivo</i> , Plastic Calss VI	Compliant
Irradiation dose	25-40 kG
21 CFR Part 11	Compliant ready
2004/108/CE Electromagnetic Compatibility (EMC)	Compliant
2006/42/CE Machinery Directive	Compliant
PSE	Exempt
ASME U-1 code	Tank Jacket is compliant

## **Data and System Control**

Allen-Bradley CompactLogix™
Microsoft® Windows® 7
iFix®
12.1" tiltable touch screen
English, German, Spanish, Japanese, French, Italian, Chinese, Korean
Based on Microsoft® Windows® operating system Configurable user access group levels (4 pre-configured)
Stored in Read Only Database
B&R
21 CFR Part 11 compliance ready
GMP compliance ready

## **Utilities Connections**

OPC server	RJ45
Keyboard	USB
External storage media	USB
Mouse	USB
Air	6–10 bar oil free at 4 L/min max

## **Power Supply**

Smart Cart	220–240 VAC, 50/60 Hz, 1 phase, 3.9 A
	Or 100-120 VAC, 50/60 Hz, 1 phase, 8.4 A
	Maximum power consumption 1 kW
Tank Cart	220-240 VAC, 50/60 Hz, 1 phase, 0.4 A (50 L) - 1.8 A (100/200 L)
	Or 100-120 VAC, 50/60 Hz, 1 phase, 0.8 A (50 L) - 3.7 A (100/200 L)
	Maximum power consumption 0.1 kW (50L) to 0.4 kW (100/200L)
Pump cart (TF3S)	3 x 200–240 VAC, 50/60 Hz, 3 phases + neutral + ground, 10 A
	Or 3 $\times$ 400–460 VAC, 50/60 Hz, 3 phases + neutral + ground, 5 A
	Maximum power consumption 3 kW

### **Services Packages**

We offer a wide range of comprehensive packages to meet your unique manufacturing requirements, resulting in peace of mind and maximum operational flexibility.

	Operator Training	SAT	IQ/OQ	CCP® Recipe Design	CCP <sup>®</sup> Training	Support for PQ
Qualification package non-cGMP	•	•				
Qualification package GMP	•	•	•			•
Single molecule non cGMP package	•	•	•	•		
Multi Molecule cGMP package	•	•	•		•	
Single Molecule cGMP package	•	•	•	•		•
Full cGMP package	•	•	•	•	•	•

Full cGMP Package is designed for 2 to 4 attendees at manufacturing site and delivered by a Qualified Field Service Engineer and/or a Biomanufacturing Science Engineer. Upon completion a Certificate of Achievement will be delivered.

Basic operator/system training is recommended prior to any FAT/SAT to ensure proper focus on the FAT/SAT objectives.

MilliporeSigma 400 Summit Drive Burlington, MA 01803



For additional information, visit

EMDMillipore.com

To place an order or receive technical assistance, visit

EMDMillipore.com/contactPS